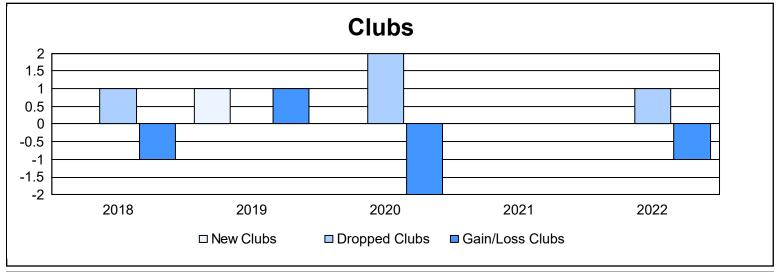
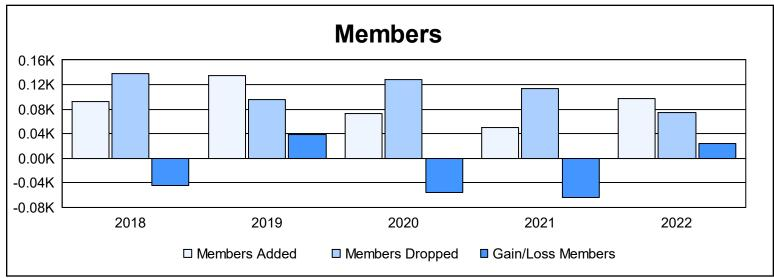
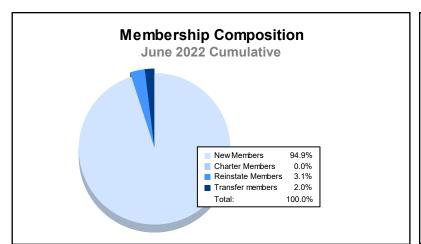
District 11 B2

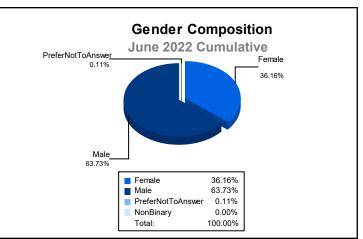
As of June 2022 Cumulative

Year	New Clubs	Dropped Clubs	Gain/ Loss Clubs	New Members	Charter Members	Reinstate Members	Transfer Members	Total Member Added	Total Members Dropped	Gain/ Loss Members
2017-2018	0	1	-1	83	0	5	5	93	138	-45
2018-2019	1	0	1	98	22	11	3	134	96	38
2019-2020	0	2	-2	64	0	7	1	72	128	-56
2020-2021	0	0	0	49	0	0	1	50	114	-64
2021-2022	0	1	-1	93	0	3	2	98	74	24
Average	0	1	-1	77	4	5	2	89	110	-21









MBR0065 Page 2 of 2 6/8/2023 7:56:12AM